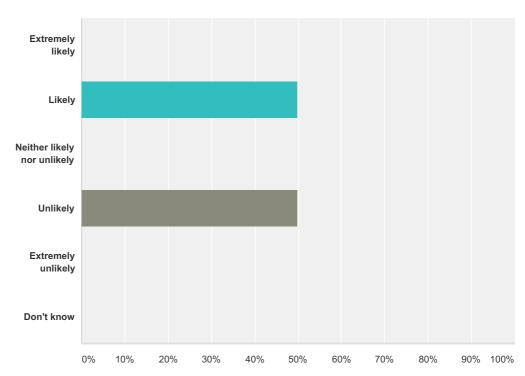
## Q1 How likely are you to recommend our GP practice to friends and family if the needed similar care or treatment?





Answer Choices	Responses
Extremely likely	0.00%
Likely	<b>50.00</b> % 1
Neither likely nor unlikely	0.00%
Unlikely	<b>50.00%</b> 1
Extremely unlikely	0.00%
Don't know	0.00%
Total	2

This month we can show comments.

Regarding the appointment system, we are always looking at ways of improving the appointment system, and we do offer some pre-bookable appointments.

We have had to disable online appointment making due to the surgery's current circumstances. We do offer late night opening on a Thursday evening for our patients and these are pre-bookable appointments.

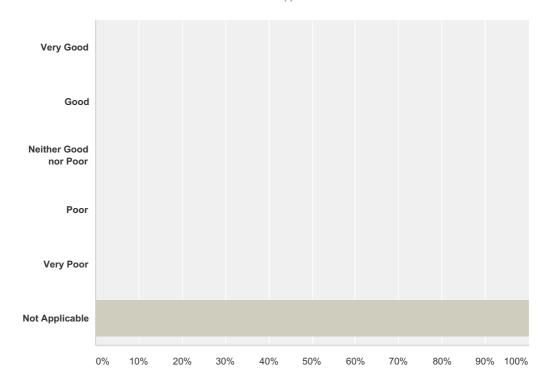
# Q2 If we could change one thing about your care or treatment to imporve your experience what would it be?

Answered: 2 Skipped: 0

#	Responses	Date
1	Appointments being available on an evening or being able to book them within a couple of days notice	11/9/2015 5:05 PM
2	Improve system for making an appointment including online booking or email.	11/4/2015 10:48 PM

# Q3 If you have contacted the out of hours service within the last 12 months when the practice was closed, how would you rate your experience?

Answered: 2 Skipped: 0



Answer Choices	Responses
Very Good	0.00%
Good	0.00%
Neither Good nor Poor	0.00%
Poor	0.00%
Very Poor	0.00%
Not Applicable	100.00% 2
Total	2

## Q4 Please tick this box if you do NOT wish your comments to be made public

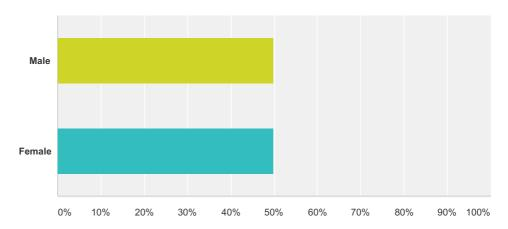
Answered: 0 Skipped: 2

! No matching responses.

Answer Choices	Responses
<	0.00%
Total	0

## Q5 Are you?

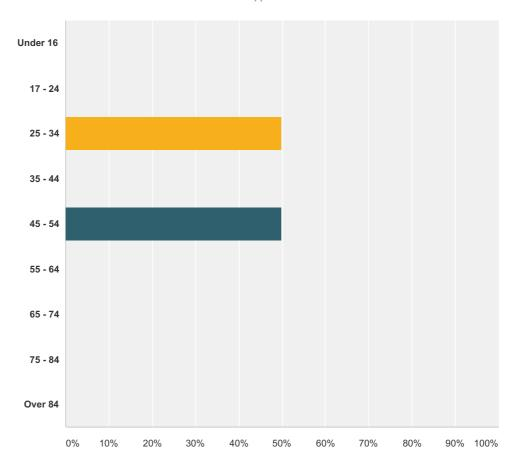
Answered: 2 Skipped: 0



Answer Choices	Responses
Male	<b>50.00%</b> 1
Female	<b>50.00%</b> 1
Total	2

Q6 Age

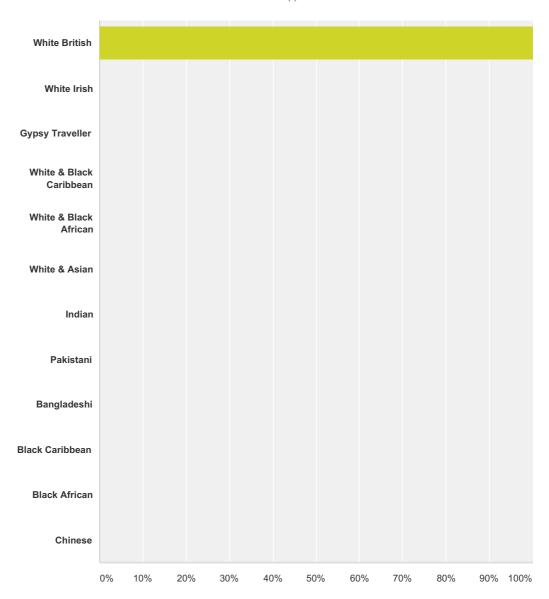
Answered: 2 Skipped: 0



Answer Choices	Responses
Under 16	0.00%
17 - 24	0.00%
25 - 34	<b>50.00%</b> 1
35 - 44	0.00%
45 - 54	<b>50.00%</b> 1
55 - 64	0.00%
65 - 74	0.00%
75 - 84	0.00%
Over 84	0.00%
Total	2

## **Q7 Ethnicity**

Answered: 2 Skipped: 0



swer Choices	Responses	
White British	100.00%	2
White Irish	0.00%	0
Gypsy Traveller	0.00%	0
White & Black Caribbean	0.00%	0
White & Black African	0.00%	0
White & Asian	0.00%	0
Indian	0.00%	0
Pakistani	0.00%	0
Bangladeshi	0.00%	0
Black Caribbean	0.00%	0

#### Friends and Family Test (FTT) (November 2015)

SurveyMonkey

Black African	0.00%	0
Chinese	0.00%	0
Total		2

#	Other (please specify)	Date
	There are no responses.	