

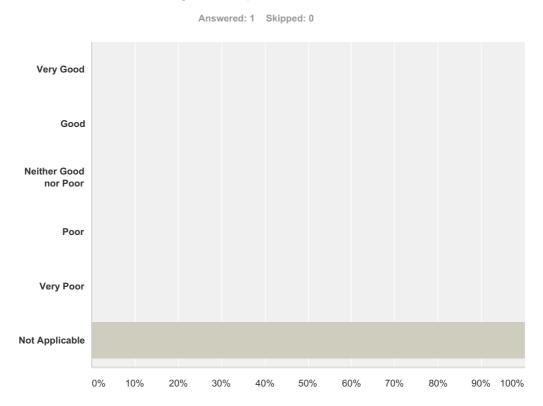
swer Choices	Responses	
Extremely likely	100.00%	
Likely	0.00%	
Neither likely nor unlikely	0.00%	
Unlikely	0.00%	
Extremely unlikely	0.00%	
Don't know	0.00%	
al		

Due to the way our survey system is set up we are unable to remove specific comments. The main comment was a good comment and was regarding literature regarding specific illnesses. Due to the unfortunate circumstances there is not many places that we can put up any leaflets as we are not currently in our premises. Any literature on site is provided by Hundens Lane.

#### Q2 If we could change one thing about your care or treatment to imporve your experience what would it be?

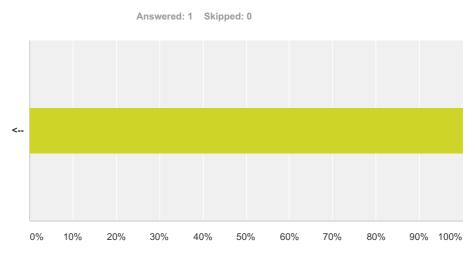
Answered: 1 Skipped: 0

#### Q3 If you have contacted the out of hours service within the last 12 months when the practice was closed, how would you rate your experience?



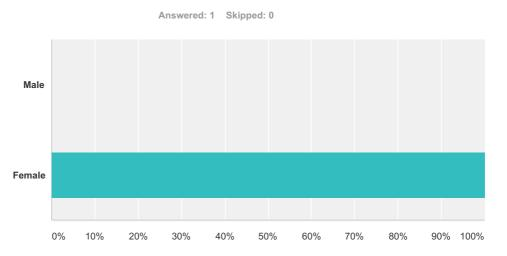
swer Choices	Responses	
Very Good	0.00%	0
Good	0.00%	0
Neither Good nor Poor	0.00%	0
Poor	0.00%	0
Very Poor	0.00%	0
Not Applicable	100.00%	1
al		1

# Q4 Please tick this box if you do NOT wish your comments to be made public

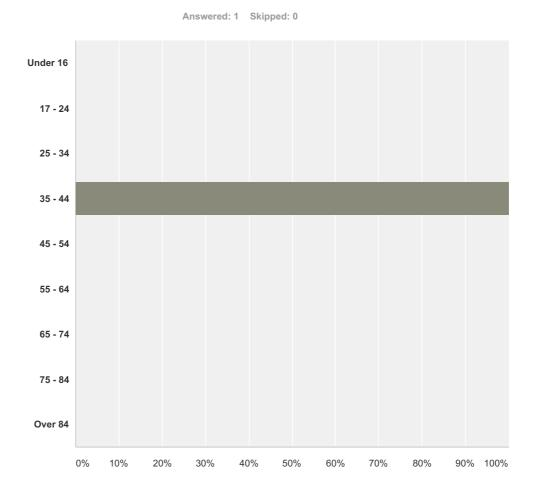


Answer Choices	Responses
<	<b>100.00%</b> 1
Total	1

## Q5 Are you?

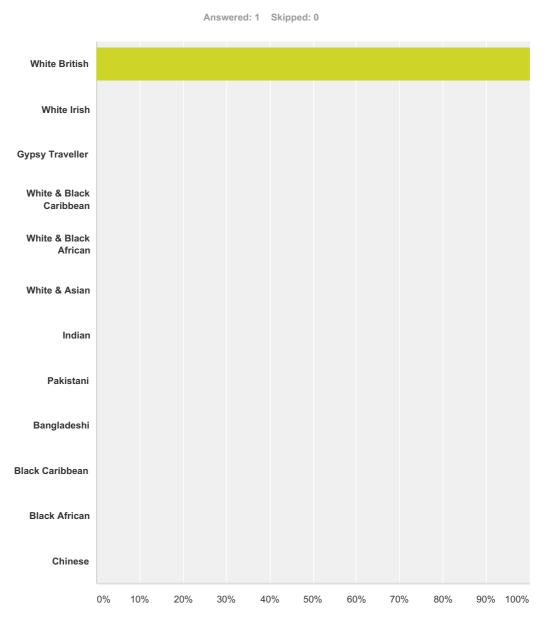


Answer Choices	Responses
Male	<b>0.00%</b> 0
Female	<b>100.00%</b> 1
Total	1



## Q6 Age

Answer Choices	Responses	
Under 16	0.00%	0
17 - 24	0.00%	0
25 - 34	0.00%	0
35 - 44	100.00%	1
45 - 54	0.00%	0
55 - 64	0.00%	0
65 - 74	0.00%	0
75 - 84	0.00%	0
Over 84	0.00%	0
Total		1



## **Q7 Ethnicity**

Answer Choices	Responses	
White British	100.00%	1
White Irish	0.00%	0
Gypsy Traveller	0.00%	0
White & Black Caribbean	0.00%	0
White & Black African	0.00%	0
White & Asian	0.00%	0
Indian	0.00%	0
Pakistani	0.00%	0
Dansladashi	0.00%	0
Bangladeshi		
Black Caribbean	0.00%	0

#### Friends and Family Test (FTT) (January 2016)

# SurveyMonkey

Black African	0.00%	0
Chinese	0.00%	0
Total		1